### 2024 General Rate Application

October 2023

# FINANCIAL FORECASTING

**Ryan Kolaski** *Vice President, Chief Financial Officer* 

**Cara Low** *Vice President, Chief Actuary & Chief Risk Officer* 

**Cherity Ostapowich** *Director, Valuation & Capital Management* 



## Agenda

### Key Observations from the Financial Forecast

- Introduction
- Government of Manitoba
- IFRS 17 MCT Impact Highlights
- IFRS 14 Regulatory Deferral Accounts
- Labour Interruption & FTE Impacts
- DVA Transfers From Extension
- Claims Incurred
- Interest Rate Impacts in Forecasting



## Introduction

### An interesting year for financial forecasting ...

The final rate application embodies as a year of firsts:

- First Year GoM directive for a 0% rate change
- First Year GoM directed Organizational review months in advance of a Provincial election
- First Year IFRS 17 from IFRS 4
- First Year IFRS 9 from AIS 39
- First Year IFRS 14 was raised for consideration
- First Year Labor Interruption, Senior management and board of director changes
- First Year Change in reported MCT for the same year, suggesting the potential of a rebate
- First Year Expense allocations in the forecasting model saw material changes face challenges



## **Government of Manitoba Directives**

October 2023



## **Government of Manitoba Directives**

### 1. Government of Manitoba directive to apply for 0% Rate increase:

- GoM directed MPI to apply for a zero percent rate increase for 2024/25
- We have applied for a 0% rate indication as directed, but have also filed an AAP rate indication of -1.5%

### 2. Government of Manitoba Organization Review:

- E&Y was awarded the work through RFP
- The cost of the organization review will be captured within 2023/24
- As the findings are unknown, no specific action items have been considered or reflected within the 2024/25 forecast



# IFRS 17 – MCT Impact Highlights

October 2023



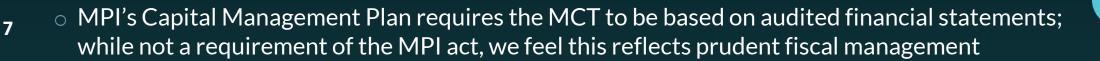
## IFRS 17 – 2022/23 Basic MCT

Actual results for 2022/23 were released under IFRS 4, but restated under IFRS 17 as part of the forecasting model for comparison purposes – forming the opening position:

Category (\$ Millions)	22/23	23/24	24/25	25/26	26/27	27/28
MCT Ratio _IFRS 4 Reported	111%					
MCT Ratio _IFRS 17	136%	105%	99%	109%	127%	145%

### Will a rebate application be brought forward with respect to 2022/23?

- No MPI does not intend to apply to the PUB for a rebate. Our position is based on the following:
  - IFRS 17 is effective April 1, 2023. 2022/23 is being restated for comparison purposes only; as such IFRS 4 remains in effect for 2022/23
  - The MPI act reads that a "rebate will be determined and paid the first day after the year has ended"; our position is the ending balance on March 31 is the opening balance on April 1, being as calculated under IFRS 4



## IFRS 17 – MCT Five Year Basic & Extension Forecast

Category (\$ Millions)	22/23	23/24	24/25	25/26	26/27	27/28
MCT Ratio _IFRS 17 _ <b>Basic</b>	136%	105%	99%	109%	127%	145%
MCT Ratio _IFRS 17 _Extension	137%	144%	189%	200%	200%	200%

#### Capital Transfers:

• No capital transfers from Extension to Basic are forecasted

#### <u>Rebate / Capital Build:</u>

• A rebate to rate payers is forecasted for 2026/27

#### <u>Other:</u>

Pricing on Extension products to be reviewed in 2024, this could favorably impact the Extension line
of business and accelerate transfers to Basic

### Impact on GRA Update

### PF-6 Explanation of Significant Variances - 2024/25 Comparative

#### Allocated Corporate Expenses

256,205	2024 GRA
2,856	Higher than expected Salaries expense
1,425	Higher than expected Other including Auctioneer fees and Corporate capital tax
200	Higher than expected Special Services expense
360	Higher than expected Postage
(3,000)	Lower than expected Data Processing expense
(1,544)	Estimated IFRS application 17 impacts
(180)	Lower than expected Building expenses
256,322	2024 GRA - Rate Update



# IFRS 14 Regulatory Deferral Accounts

October 2023

MANITOBA PUBLIC INSURANCE

## **IFSR 14 - Regulatory Deferral Accounts**

#### **IFRS 14 Adoption:**

- MPI was asked to review and consider adopting the IFSR 14 accounting standard
- IFRS 14 is an accounting standard that deals with deferral accounts for regulated entities
- Deloitte was retained to advise on the applicability
  - They reported that IFRS 14 could not be adopted by MPI
- The forecast does break out and illustrate deferral amounts in a similar fashion as per IFRS 14

## Labour Interruption & FTE Impacts

October 2023

MANITOBA PUBLIC INSURANCE

## Labor Interruption & FTE Impacts

### MPI was subject to a prolonged labor interruption:

- MPI has not reflected estimates for LI impacts within the 2024 application;
- Quantification of impacts from LI are ongoing. There are labor savings, but there will be additional future costs as we look to return to a steady operating state and clear a backlog of work across all departments;
- Positives from LI include AI Hail scanning technology; Customer entry of claims online;



#### MPI is looking to hold FTEs flat through 2024/25, as illustrated below



# **DVA Transfers From Extension**

October 2023



## **DVA Impacts**

### DVA is expected to run a deficit for 2024/25:

- MPI has not been given direction from GoM on how self sufficiency will be obtained for this line of business
- No transfers from the Extension line of business to the DVA line of business is expected for 2024/25
- GoM has advised, at least at this point in time, MPI should not expect that additional funding that has been provided to date will continue past 2023/24
- The deficit for 2024/25 is expected to be funded from the current equity position



# **Claims Incurred**

October, 2023



## **Changes to Financial Reporting of Claims Incurred**

Key Message:

The transition from IFRS 4 to IFRS 17 had several impacts to the financial reporting of claims incurred such as the way its presented in the financials and the assumptions used to discount the claim liabilities.



- Assumption Changes due to IFRS 17
- Presentational/reporting changes due to IFRS 17
- Comparing the Claims Incurred forecast under IFRS 17 and IFRS 4
- Bridging the gap between the 2023 Rate Update and the 2024 Rate Update



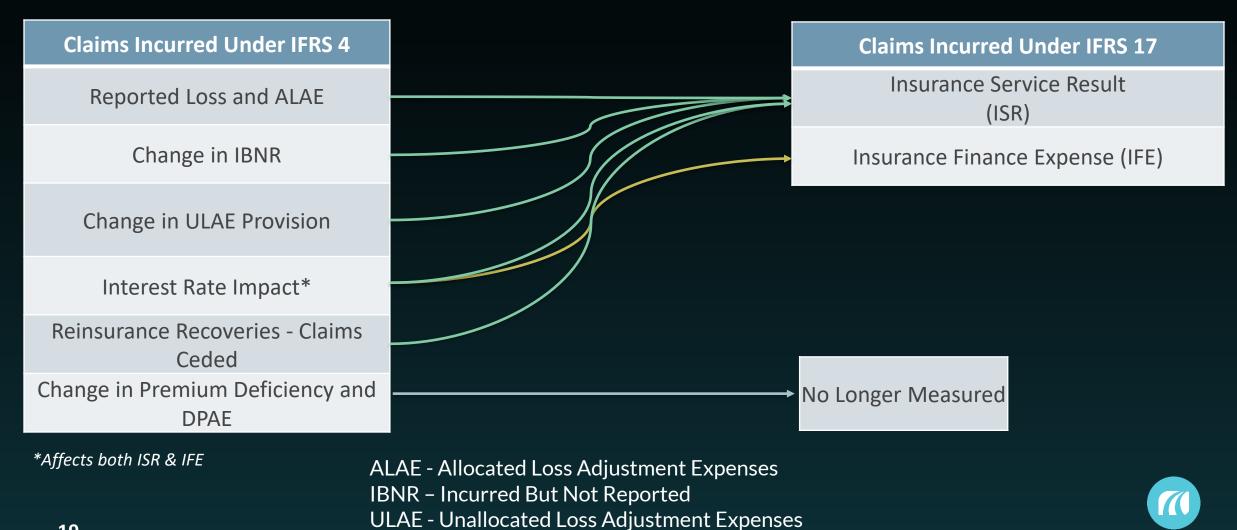
## IFRS 4 vs. IFRS17 - Major Assumptions

	IFRS 4	IFRS 17			
Ultimate Losses	Unchanged				
Unallocated Loss Adjustment Expense (ULAE)	Unchanged				
Indexation	Unchanged				
Uncertainty Provisions	Interest Rate PfAD Claims PfAD Reinsurance PfAD	Risk Adjustment for Non- Financial Risk			
Discounting	Flat Discount Rate	Yield Curve varying by tenor			



## Comparison – IFRS 4 to IFRS 17

#### **Income Statement Comparison**



**DPAE** - Deferred Policy Acquisition Expenses

## Comparison – IFRS 4 to IFRS 17

### **Claims Incurred Forecast Comparison (\$000)**

Row	Fiscal Year	2022/23	2023/24	2024/25	2025/26	2026/27	2027/28
(1)	Net Claims Incurred Under IFRS 4 (March 31, 2023)	\$801,692	\$912,391	\$977,209	\$1,007,183	\$1,047,243	\$1,085,167
(2)	Net Claims Incurred Under IFRS 17 (March 31, 2023)	\$770,502	\$924,706	\$964,994	\$991,816	\$1,027,030	\$1,063,007
(3) = (2) - (1)	Difference	(\$27,910)	\$12,315	(\$12,215)	(\$15,367)	(\$20,213)	(\$22,160)
(4)	Net Claims Incurred Under IFRS 17 (August 31 Yield Curve)	\$770,502	\$857,139	\$983,790	\$1,010,869	\$1,039,248	\$1,072,428
(5) = (4) – (2)	Difference (March vs August Curve)	\$0	(\$67,567)	\$18,796	\$19,053	\$12,218	\$9,421

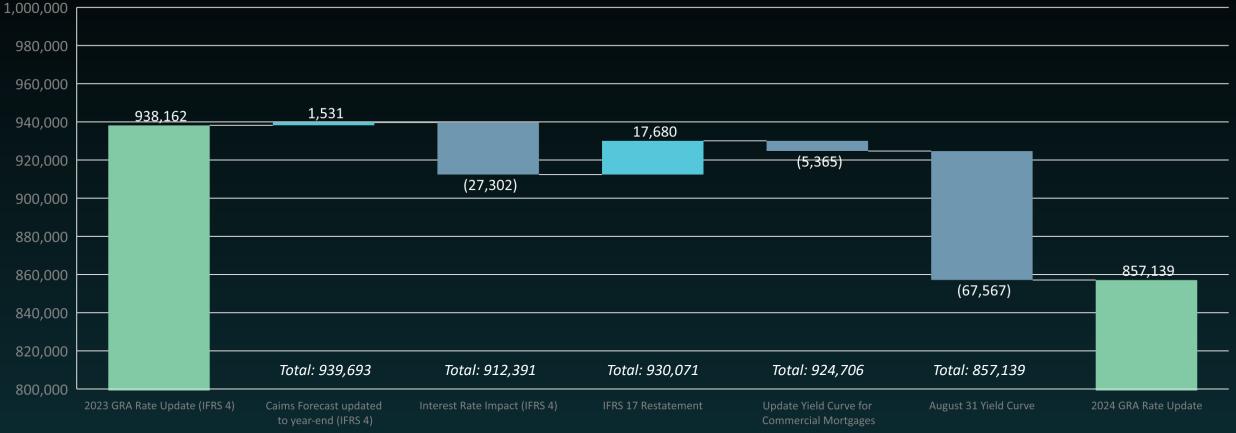
Much of the above impact is attributable to changes in discounting methodology



## **Changes to Claims Incurred**

Fiscal Year 2023/24 Claims Incurred

Increase Decrease Total

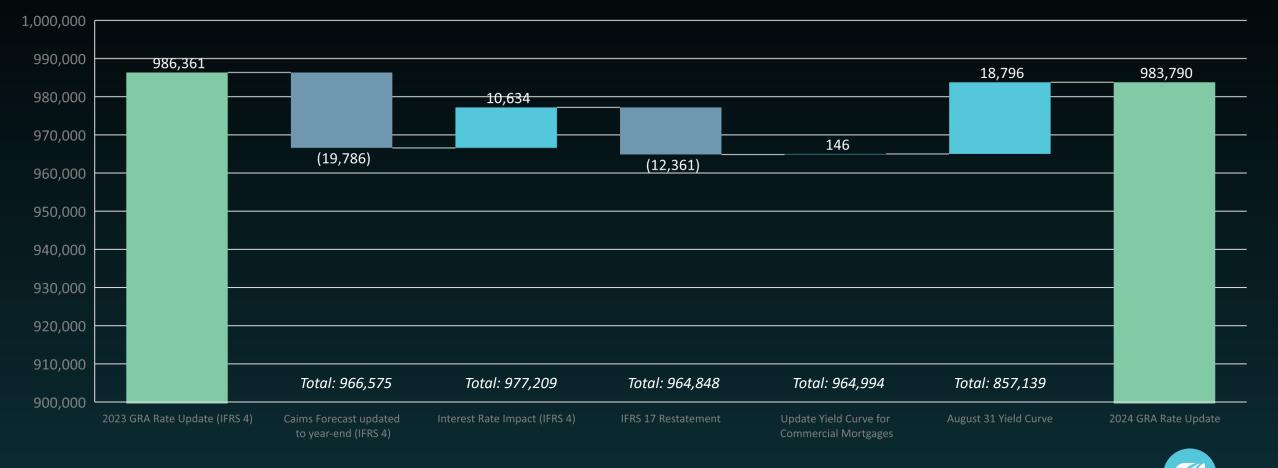




## **Changes to Claims Incurred**

Fiscal Year 2024/25 Claims Incurred

Increase Decrease Total



# **Interest Rate Impacts**

October 2023



## **Interest Rate Impacts**

### **Disconnect in 5 year forecast between asset assumptions and liabilities assumptions** Asset Assumptions continue to be naïve; whereas Liabilities are using forward rates

#### 5 year interest rate risk from proformas:

Year	Liabilities	Assets	Net Impact of Interest Rates	Interest Rate Assumptions
2023/24	(\$58.0M)	(\$103.5M)	(\$45.6M)	0.80%
2024/25	\$13.9M	\$0.0M	(\$13.9M)	0.60%
2025/26	\$6.2M	\$0.0M	(\$6.2M)	0.20%
2026/27	(\$0.5M)	\$0.0M	\$0.5M	1 3 5 7 9 11 13 15 17 19 21 23 25 27 29 31 33 35 Years
2027/28	(\$4.3M)	\$0.0M	\$4.3M	Addenda Discount Curve (Liabilities) GoC 10 yr bond yield (Assets)